# 1416 BCF

# **CARSON**® Heavywall

## **12" BODY**

Material: HDPE
Model: 14" x 16"
Weight: 12 lbs
Wall Type: Straight
Mouseholes: 0-4

Performance: ANSI/SCTE-77 Tier 8, WUC 3.6,

ASTM C857 A-8, Exceeds 20,000

Ib minimum load failure

## **18" BODY**

Material: HDPE
Model: 14" x 16"
Weight: 16 lbs
Wall Type: Straight
Mouseholes: 0-4

Performance: ANSI/SCTE-77 Tier 8, WUC 3.6,

ASTM C857 A-8, Exceeds 20,000

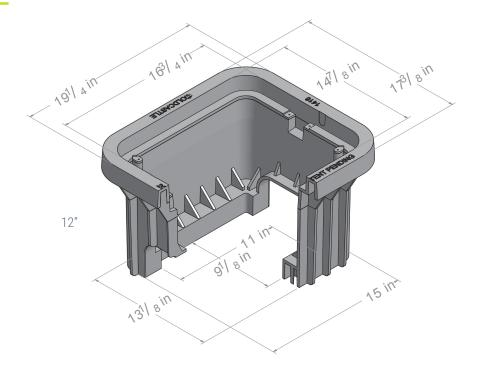
Ib minimum load failure

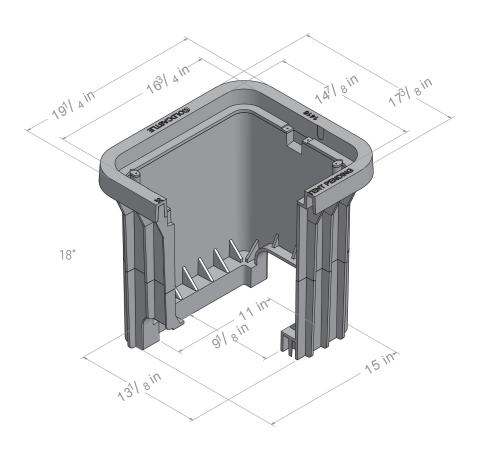
## **LOAD RATING / NOTES**



For use in non-vehicular traffic situations only. Weights and dimensions may vary slightly. Actual load rating is determined by the box and cover combination.

Cover comes standard with permanent markings for manufacturer, load rating, model size and manufacturing location.





# 1416 BCF


# **CARSON**<sup>®</sup> Heavywall

### **COVER OPTIONS**

Polymer, Flush Solid Polymer, Flush with Cast Iron Reader Door Composite, Flush Solid Ductile Iron, Flush Solid Ductile Iron, with Max View Reader Door



Polymer Flush Solid



Composite AMR Recess



Ductile Iron Max View Door

#### **ADD ON OPTIONS**

Touch Read Hole AMR Bracket



All information contained on this sheet is current at the time of publication. Oldcastle reserves the right to discontinue or update product information without notice.



